Ohio's Runaway Medicaid Program

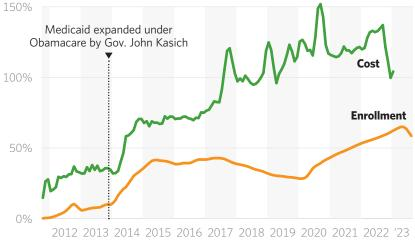
Since Gov. John Kasich expanded Ohio's Medicaid program under Obamacare, costs and enrollment have exploded. Average monthly costs have jumped more than 48 percent in just six years as more Ohioans joined the entitlement program. These costs pull resources from other vital government programs and increase Ohioans' dependence on a bankrupt federal government.

Ohio private sector 4.85 million

> Ohioans enrolled in Medicaid **3.38 million** (70%)

Change in Medicaid Costs and Enrollment

CHANGE SINCE AUGUST 2011, THREE-MONTH ROLLING AVERAGES



SOURCES: Ohio Department of Medicaid and Ohio Office of Budget and Management. NOTE: Cost data unavailable for February-August 2023.

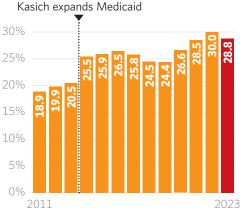
Ohio's Growing Medicaid Costs Through January \$29.4 \$28.3 ^{\$29.0} \$30 BILLION \$27.5 Medicaid expanded under \$26.2 \$25.3 Obamacare by Gov. John Kasich \$21.9 \$22.3 \$20.2 \$20 \$17.4 \$16.7 \$24.1 \$20.5 \$10 \$2.1 \$2.5 \$2.5 \$2.4 \$2.3 \$2.1 \$1.8 \$1.8 \$1.8 \$1 5 \$0 2012 2013 2014 2015 2016 2017 2018 2019 2020 2021 2022 2023

SOURCES: Ohio Department of Medicaid and Ohio Office of Budget and Management. NOTE: Cost data unavailable for February-August 2023.

OPPORTUNITY 4 Inio

Ohio on Medicaid PERCENTAGE OF STATE POPULATION

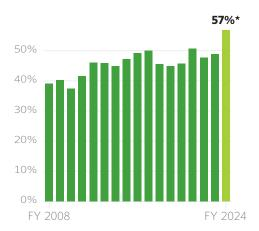
Nearly One-Third of



SOURCES: Ohio Department of Medicaid and Ohio Office of Budget and Management.



Medicaid Comprises More than Half of Ohio's Budget



* Through Aug. 2023—2 months of FY 2024. SOURCES: Ohio Department of Medicaid and Ohio Office of Budget and Management.

