Ohio Worker Freedom Report: May 2023

PERCENTAGE CHANGE IN JOBS SINCE 1990 70% 60% Right-to-Work States 50% 40% 30% ForcedUnionization States Ohio 16.8%

2000

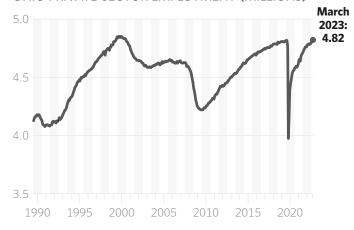
SOURCE: Bureau of Labor Statistics.

1990



March 2023

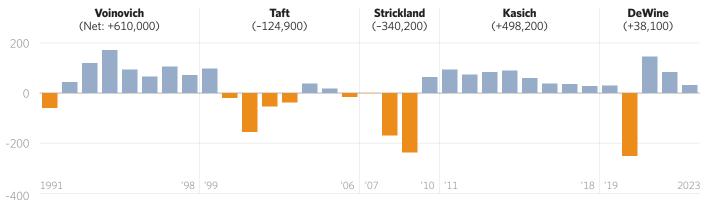
OHIO PRIVATE-SECTOR EMPLOYMENT (MILLIONS)



SOURCE: Bureau of Labor Statistics.

OPPORTUNITY Ohio

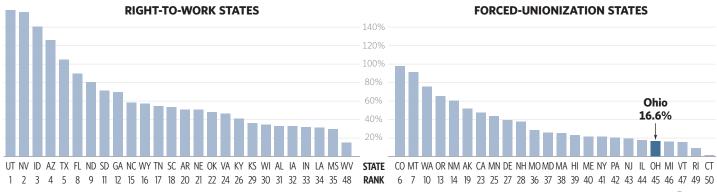
YEAR-TO-YEAR (DECEMBER TO DECEMBER) CHANGE IN JOBS IN OHIO, IN THOUSANDS



SOURCE: U.S.Department of Labor, Bureau of Labor Statistics.

OPPORTUNITY Ohio

PERCENTAGE CHANGE IN NON-FARM, NON-GOVERNMENT JOBS SINCE 1990



SOURCE: U.S. Department of Labor, Bureau of Labor Statistics.

OPPORTUNITY Ohio

NOTES: Though Oklahoma, Indiana, Michigan, Wisconsin, Kentucky, and West Virginia appear as Right-to-Work states, their data are a combination of both Right-to-Work and Forced-Unionization data. Oklahoma, Indiana, Michigan, Wisconsin, West Virginia, and Kentucky became Right-to-Work states in 2001, 2012, 2013, 2015, 2016, and 2017, respectively. Missouri became a Right-to-Work state in 2017 but returned to Forced-Unionization in 2018. Michigan repealed its 2012 Right-to-Work law in April 2023.