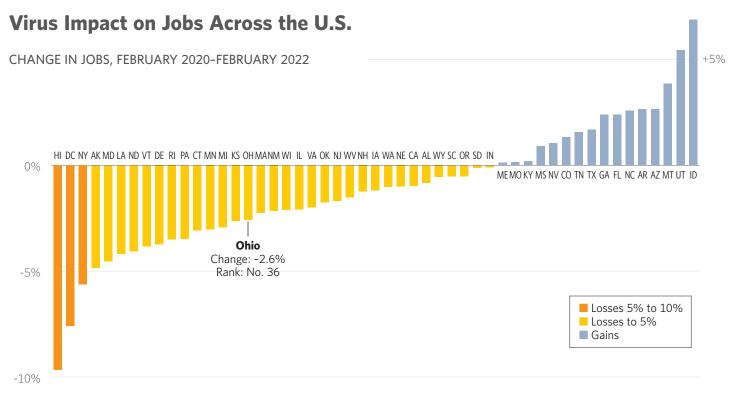
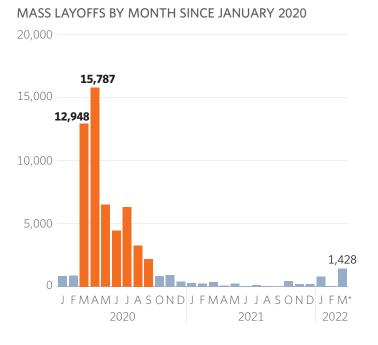
# Ohio Wuhan Virus Economic Impact Dashboard

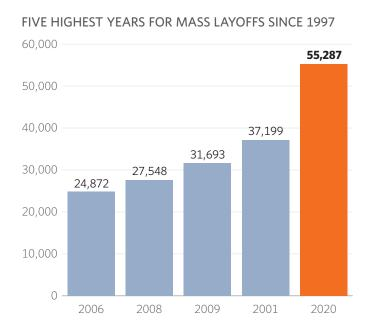


NOTE: Calculations are based on actual figures for February 2020 and preliminary figures for February 2022. SOURCE: Bureau of Labor Statistics.



### Mass Layoff Surged in 2020 in Ohio Due to Virus







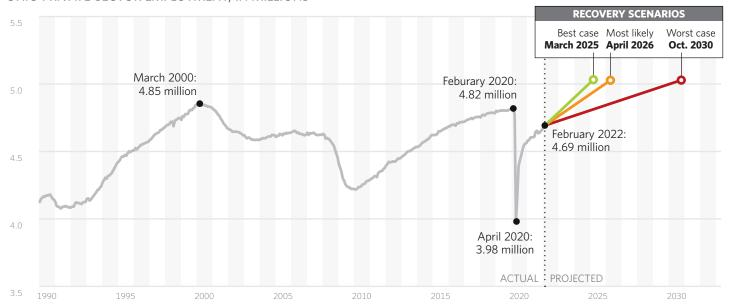
<sup>\*</sup> Through March 31.

SOURCE: Ohio Department of Job and Family Services.

## Ohio Wuhan Virus Economic Impact Dashboard

### When will Ohio fully recover?

OHIO PRIVATE-SECTOR EMPLOYMENT, IN MILLIONS

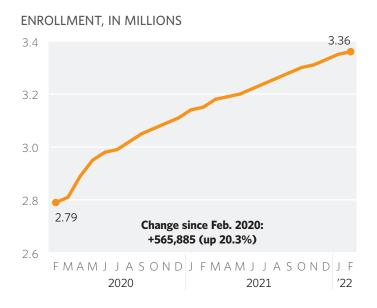


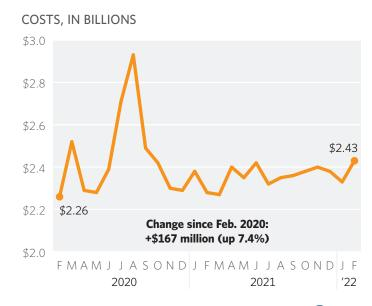
NOTE: Recovery employment levels are higher than March 2000 levels because of population growth. In March 2000, Ohio had a population of 11.3 million, and today it is 11.8 million.

SOURCE: Opportunity Ohio calculations based on data from the U.S. Department of Labor, Bureau of Labor Statistics, http://www.bls.gov.

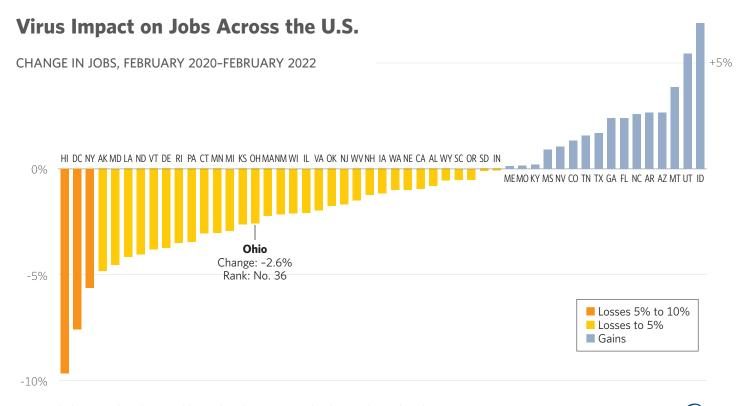


### **Changes to Ohio Medicaid**









SOURCE: Bureau of Labor Statistics.

