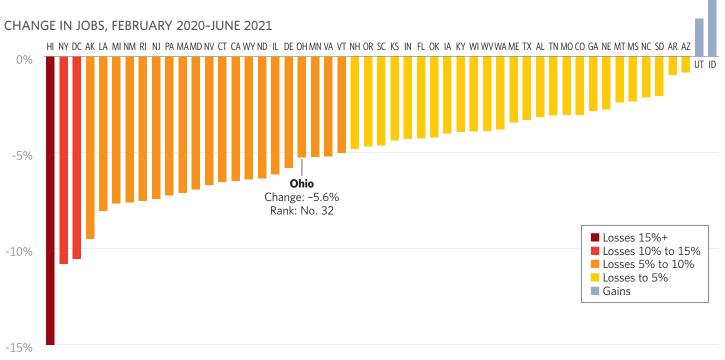
# Ohio Wuhan Virus Economic Impact Dashboard

# Virus Impact on Jobs Across the U.S.

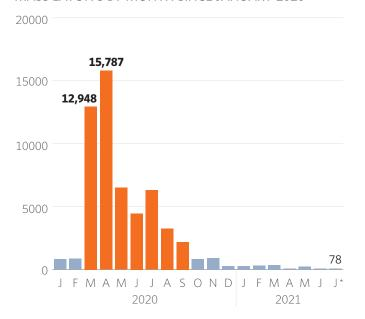


NOTE: Calculations are based on actual figures for February 2020 and preliminary figures for June 2021. SOURCE: Bureau of Labor Statistics.

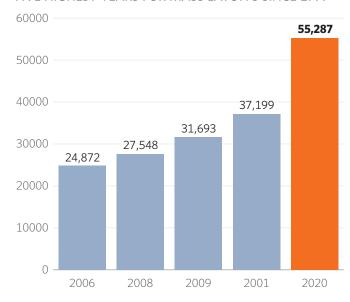


## Mass Layoff Have Surged in Ohio Due to Virus

### MASS LAYOFFS BY MONTH SINCE JANUARY 2020



### FIVE HIGHEST YEARS FOR MASS LAYOFFS SINCE 1997



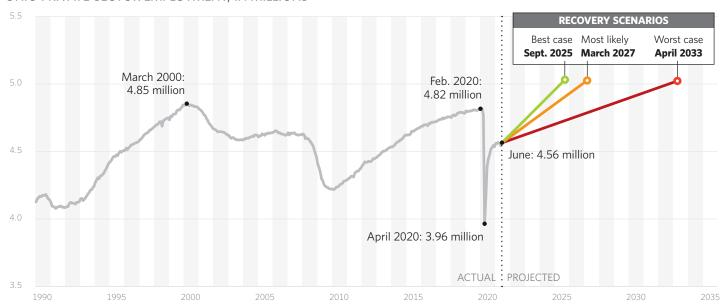


<sup>\*</sup> Through July 25 SOURCE: Ohio Department of Job and Family Services.

# Ohio Wuhan Virus Economic Impact Dashboard

## When will Ohio fully recover?

OHIO PRIVATE-SECTOR EMPLOYMENT, IN MILLIONS



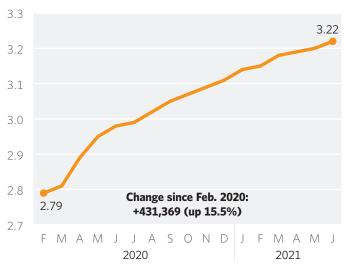
NOTE: Recovery employment levels are higher than March 2000 levels because of population growth. In March 2000, Ohio had a population of 11.3 million, and today it is 11.8 million.

SOURCE: Opportunity Ohio calculations based on data from the U.S. Department of Labor, Bureau of Labor Statistics, http://www.bls.gov.

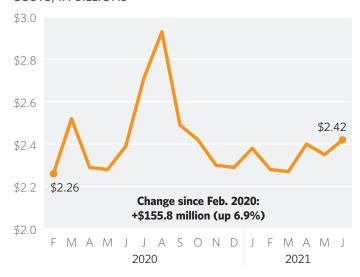


# **Changes to Ohio Medicaid**





### COSTS, IN BILLIONS





# Ohio Wuhan Virus Economic Impact Dashboard

## State Tax Revenues: June 2021 actual vs. June average, 2017-2020

Tax Category	June 2021 (actual)	June avg., 2017-2020			Diffe	rence			
Sales and Use	\$1,107.0	\$938.3			\$168.7				
Personal Income	\$1,081.6	\$797.7				\$283.9			
Federal Grants	\$1,389.6	\$967.0					\$422.6		
All Other	\$504.9	\$615.4	-\$110.5						
<b>Total Revenues</b>	\$4,083.2	\$3,318.4							\$764.8
		-3	300	C	) 3	00	60	00	900

# State Tax Revenues: June 2021 actual vs. budgeted estimate

Tax Category	June 2021 (actual)	June 2021 (budgeted)			Differen	ce	
Sales and Use	\$1,107.0	\$972.0					\$135.0
Personal Income	\$1,081.6	\$853.9					\$227.7
Federal Grants	\$1,389.6	\$1,141.9					\$247.7
All Other	\$504.9	\$954.1	-\$449.2				
Total Revenues	\$4,083.2	\$3,921.9					\$161.3
			-600	-400	-200	0	200 40

NOTE: Figures are in millions of dollars. SOURCE: Ohio's Office of Budget and Management, http://www.obm.ohio.gov/Budget/monthlyfinancial/.



# State Tax Revenues: March 2020-June 2021 actual vs. budgeted estimate

