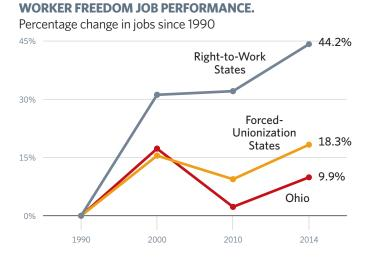
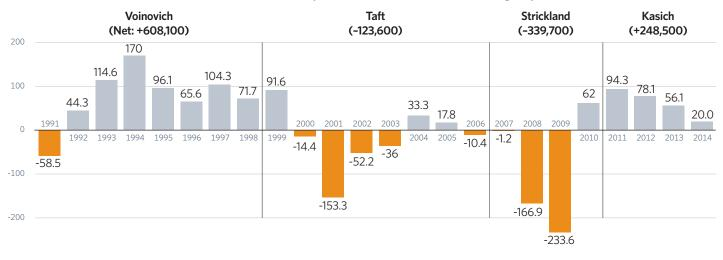
## **OHIO WORKER FREEDOM REPORT:** May 2014



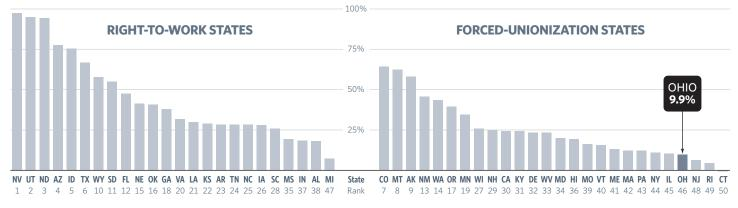
## **OHIO PRIVATE-SECTOR EMPLOYMENT.**



JOB GROWTH IN OHIO BY GOVERNOR TERM. Year-to-year (December to December) change in jobs, in thousands



## **STATE-BY-STATE JOB GROWTH.** Percentage change in non-farm, non-government jobs since 1990



Note: Though Oklahoma, Indiana, and Michigan appear as Right-to-Work states, their percent growth and rankings are a combination of both Right-to-Work and Forced-Unionization data. Oklahoma, Indiana, and Michigan became Right-to-Work states in 2001, 2012, and 2013, respectively.

