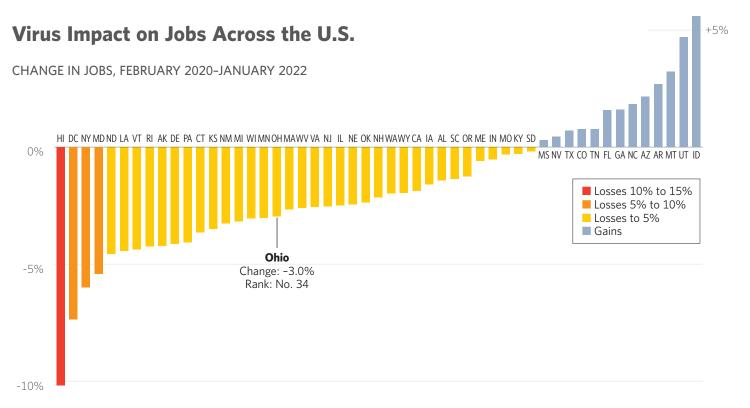
Ohio Wuhan Virus Economic Impact Dashboard

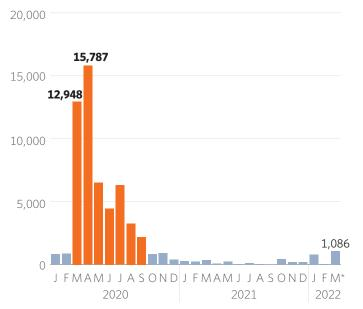


NOTE: Calculations are based on actual figures for February 2020 and preliminary figures for January 2022. SOURCE: Bureau of Labor Statistics.

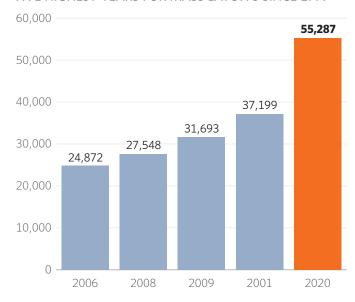


Mass Layoff Surged in 2020 in Ohio Due to Virus





FIVE HIGHEST YEARS FOR MASS LAYOFFS SINCE 1997



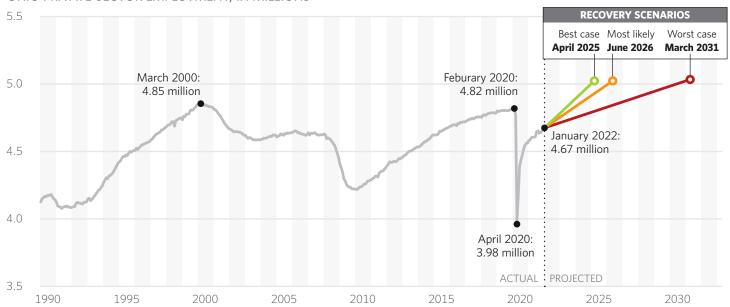


^{*} Through March 23. SOURCE: Ohio Department of Job and Family Services.

Ohio Wuhan Virus Economic Impact Dashboard

When will Ohio fully recover?

OHIO PRIVATE-SECTOR EMPLOYMENT, IN MILLIONS



NOTE: Recovery employment levels are higher than March 2000 levels because of population growth. In March 2000, Ohio had a population of 11.3 million, and today it is 11.8 million.

SOURCE: Opportunity Ohio calculations based on data from the U.S. Department of Labor, Bureau of Labor Statistics, http://www.bls.gov.



Changes to Ohio Medicaid

