# **OHIO WORKER FREEDOM REPORT:** March 2014

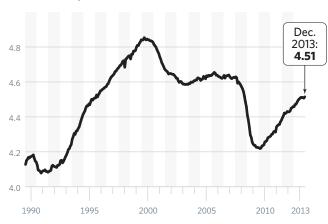
#### **WORKER FREEDOM JOB PERFORMANCE.**

## Percentage change in jobs since 1990

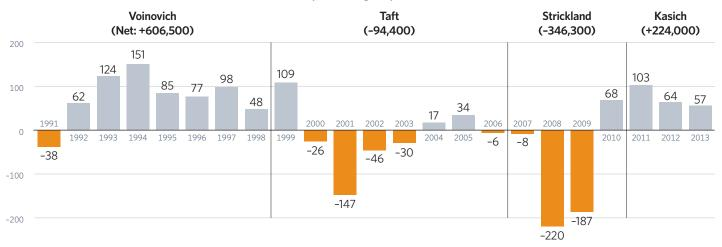


#### **OHIO PRIVATE-SECTOR EMPLOYMENT.**

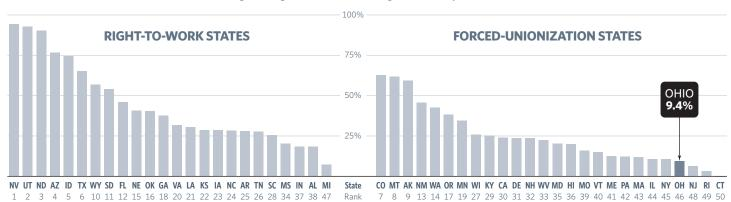
In millions of jobs



### JOB GROWTH IN OHIO BY GOVERNOR TERM. Year-to-year change in jobs, in thousands



### STATE-BY-STATE JOB GROWTH. Percentage change in non-farm, non-government jobs since 1990



**Note:** Though Oklahoma, Indiana, and Michigan appear as Right-to-Work states, their percent growth and rankings are a combination of both Right-to-Work and Forced-Unionization data. Oklahoma, Indiana, and Michigan became Right-to-Work states in 2001, 2012, and 2013, respectively.

